TUNABLE SINGLE-FREQUENCY DIODE LASER AT WAVELENGTH λ =1,52µm FOR AMMONIA CONCENTRATION MEASUREMENTS

A.V. Gladyshev, M.I.Belovolov, S.A.Vasiliev, O.I.Medvedkov Fiber Optics Research Center at A.M. Prokhorov General Physics Institute of the Russian Academy of Sciences, 38 Vavilov Str., 119991, Moscow, Russia

V.P.Duraev, E.T.Nedelin npany, 3 Vvedensky Str., 117342, Moscow, Russia NOLATECH Joint Stock Co

A.I.Nadezhdinskii, Ya.Ya. Ponurovskii

A.M. Prokhorov General Physics Institute of the Russian Academy of Sciences, 117941 38 Vavilov Str., Moscow, Russia

We present a novel tunable single-frequency diode laser on an InGaAsP/InP heterostructure and meant for ammonia concentration measurements. The laser has a hybrid cavity based on a

We present a novel tunatic single-frequency diode laser on an intraAst/intr heterostructure and mean for annionia concentration measurements. The laser has a hybrid cavity based on a fiber Brag grating (FBG) and the rear facet of the laser diode. To our knowledge, so-designed lasers have not been previously used for gas analysis. In our previous paper [1] we showed that, if constructed properly, FBG-based external cavity diode lasers can be very a convenient, simple, and cheap solution for the gas-analysis applications. In this work, a mode-hop-free tuning range of hybrid lasers as wide as $\lambda x=40$ GHz (1,33 cm⁻¹) has been achieved for the first time. Single-frequency operation with a linewidth of less than 15 MHz has been obtained, the SMRS being larger than 20 dB and the output about 5 mW. These parameters enabled us to detect a doublet structure of the ammonia absorption line near $\lambda = 1,5225$ µm. The operating wavelength was tuned by the injection current.

The approach we used could be easily applied to any gases with absorption lines in the optical fiber transparency window $(0.7 - 1.7 \,\mu\text{m})$. The presence of a fiber-optic output is an additional advantage of the laser design developed, because it makes it possible to carry out remote gas analysis.

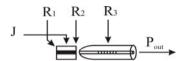
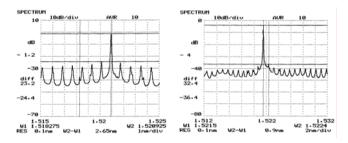


Fig.1. The design of tunable single-frequency diode laser.

As a simple and cheap solution for spectroscopy of a single absorption lines we propose an external cavity scheme (see fig.1) with a fiber Bragg grating (FBG). Such a scheme provides single-frequency operation, whereas the wavelength is tuned by controlling the injection current. In our previous work we demonstrate such approach for methane concentation measurements and in this work we use it for ammonia registration

In the case of an FBG-based ECDL to enlarge the tuning range, one should not completely eliminate reflectivity R₂. This reflectivity should be large enough for Fabri-Perot ripples to exist, but small enough for external cavity to dominate over the laser diode cavity. In our experiments, $R_2 = 0.02$ was chosen.





With the aid of fiber grating with reflectivity R3=0,13 (left spectrum) was obtained side mode suppression ratio of more than 20 dB, while using FBG with reflectivity $R^{3=0.4}$ (right spectrum) was achieved SMSR of more than 30 dB. The spectrum of first laser ($R^{3=0,13}$) had better overlap with absorption line under registration, and all next measurements were carried out with this laser

The linewidth measured by confocal interferometer was less than 15 MHz

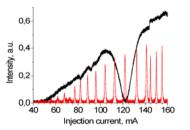


Fig. 5. The experimentally observed absorption line of ammonia near λ =1,5225 µm at pressure of 150 Torr.

Using FBG with bandwidth of $\Delta\lambda$ =0.35 nm and reflectivity of R3=0,13 we have detected the ammonia absorption line near λ =1,5225 μ m. Ammonia in the cell was under pressure of 150 Torr and room temperature. From the etalon fringes plotted on the bottom one can conclude that the mode-hop-free tuning range equals 40 GHz (1.33 cm⁻¹). This tuning range is comparable with current-induced tuning range of DFB lasers

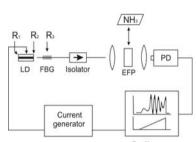




Fig. 2. Experimental setup and laser parameters.

The laser mounted on Peltier cooler, was driven by sawtooth current. Tunability of lasing frequency was investigated by Fabri-Perot etalon with free spectral range of 5 GHz. For absorption line observation, etalon was replaced by the cells containing ammonia under pressure of 150 Torr. The length of the cell was equal to 40 cm. Diode

The laser cavity parameters were as follows: Total cavity length L= 3 mm Front facet reflectivity R2=0,02 FBG reflectivity R3=0,13 and 0,4

e length of the cen was	equal to 40 c
Diode cavity length	l=350 μm
Rare facet reflectivity	R1=0,4
Coupling efficiency	η=0,3
FBG bandwidth	Δλ=0,35 nm




Fig. 4. The typical light intensity curve.

Single frequency operation was observed in the injection current range from 70 to 140 mA. At the present stage of development, an optical power of 5 mW was obtained at the single-mode fiber output.

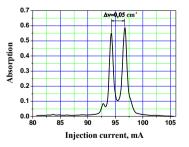


Fig. 6. The ammonia absorption line under the pressure of 12 Torr.

The same ammonia absorption line was observed at pressure of 12 Torr. As can be seen from the figure, the multiplet structure of this line is clearly resolved

Conclusions

The usage of FBG-based external cavity diode lasers has been proposed for spectroscopy of gases having absorption lines in the optical fiber transparency window (0.7+1.7 µm). As an example, this approach has been applied for detection of the ammonia absorption line at wavelength λ =1.5225 µm. A single frequency operation tunable by injection current over the frequency range $\Delta v=40$ GHz (1.33 cm⁻¹) has been achieved. For those applications where the detection of a single or a few absorption lines is required, such lasers are very simple and cost-effective alternative to widely used DFB lasers.